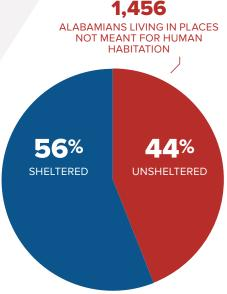
INVESTMENTS IN HOMELESSNESS ASSISTANCE ARE WORKING IN

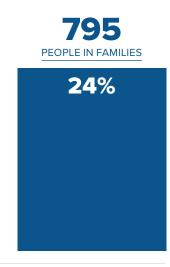
↓12.9% BETWEEN 2017-2023

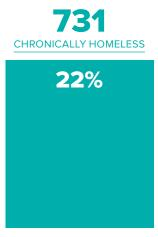
ALABAMA

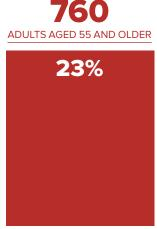
While 2,161 AL residents were permanently housed last year,

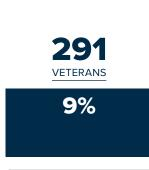
7,470 entered into homelessness.





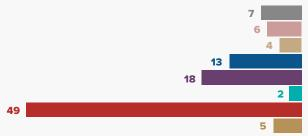






CATEGORIES AMONG AL RESIDENTS EXPERIENCING HOMELESSNESS. Categories are not mutally exclusive. Statistics drawn from the 2023 HUD Point in Time Count.





Overall Homeless (3.304 total)

Multiple Races (108 total)

White (1,349 total)

Black, African American, or African (1,787 total)

American Indian, Alaska Native, or Indigenous (37 total)

Asian or Asian American (12 total)

Native Hawaiian or Other Pacific Islander (11 total)

Hispanic/Latin(o)(a)(x) (116 total)

To prevent and end homelessness, lawmakers must invest in increasing access to AFFORDABLE HOUSING and expanding the nationwide network of SUPPORTIVE SERVICES.

