## MORE INVESTMENTS ARE NEEDED TO END HOMELESSNESS IN

## **COLORADO**

14,439

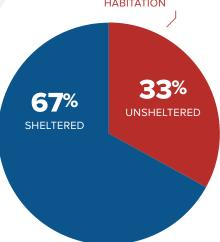
COLORADANS EXPERIENCE HOMELESSNESS ON ANY GIVEN NIGHT IN 2023.

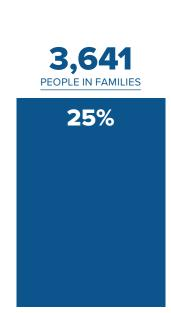
**↑32.0%**BETWEEN 2017–2023




19,320 entered into homelessness.

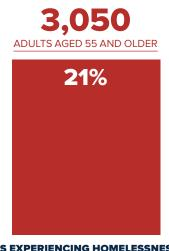
4,745
COLORADANS LIVING IN PLACES
NOT MEANT FOR HUMAN
HABITATION

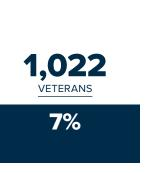






4,457





CATEGORIES AMONG CO RESIDENTS EXPERIENCING HOMELESSNESS.

Categories are not mutally exclusive. Statistics drawn from the 2023 HUD Point in Time Count.

## Rates of Homelessness (per 10,000 CO residents)



Overall Homeless (14,439 total)

Multiple Races (987 total)

White (9.655 total)

Black, African American, or African (2,431 total)

American Indian, Alaska Native, or Indigenous (829 total)

Asian or Asian American (135 total)

Native Hawaiian or Other Pacific Islander (402 total)

Hispanic/Latin(o)(a)(x) (3,768 total)

To prevent and end homelessness, lawmakers must invest in increasing access to AFFORDABLE HOUSING and expanding the nationwide network of SUPPORTIVE SERVICES.

