MORE INVESTMENTS ARE NEEDED TO END HOMELESSNESS IN

1,245

DELAWAREANS EXPERIENCE HOMELESSNESS ON ANY GIVEN NIGHT IN 2023.

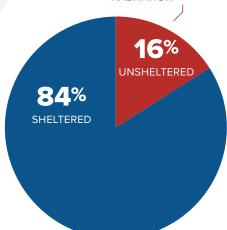
↑25.3%BETWEEN 2017–2023



While 970 DE residents were permanently housed last year,

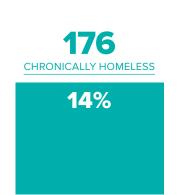


DELAWAREANS LIVING IN
PLACES NOT MEANT FOR HUMAN
HABITATION









ADULTS AGED 55 AND OLDER



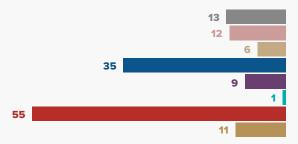
79VETERANS

6%

CATEGORIES AMONG DE RESIDENTS EXPERIENCING HOMELESSNESS.

Categories are not mutally exclusive. Statistics drawn from the 2023 HUD Point in Time Count.

Rates of Homelessness (per 10,000 DE residents)



Overall Homeless (1,245 total)

Multiple Races (78 total)

White (385 total)

Black, African American, or African (773 total)

American Indian, Alaska Native, or Indigenous (3 total)

Asian or Asian American (4 total)

Native Hawaiian or Other Pacific Islander (2 total)

Hispanic/Latin(o)(a)(x) (107 total)

To prevent and end homelessness, lawmakers must invest in increasing access to AFFORDABLE HOUSING and expanding the nationwide network of SUPPORTIVE SERVICES.

