## MORE INVESTMENTS ARE NEEDED TO END HOMELESSNESS IN

8,666

NEVADANS EXPERIENCE
HOMELESSNESS ON ANY GIVEN
NIGHT IN 2023.

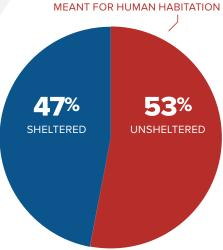
**NEVADA** 

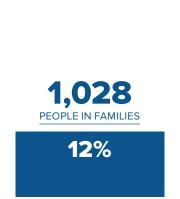
**↑10.6%** BETWEEN 2017–2023

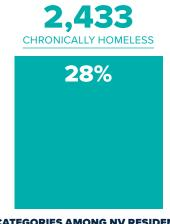
While 2,882 NV residents were permanently housed last year,

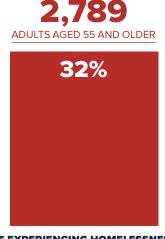
13,986 entered into homelessness.

NEVADANS LIVING IN PLACES NOT MEANT FOR HUMAN HABITATION







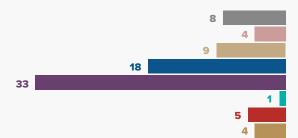


1,094 VETERANS 13%

CATEGORIES AMONG NV RESIDENTS EXPERIENCING HOMELESSNESS.

Categories are not mutally exclusive. Statistics drawn from the 2023 HUD Point in Time Count.

## Rates of Homelessness (per 10,000 NV residents)



Overall Homeless (103,200 total)

Multiple Races (**5,744** total)

White (29,552 total)

Black, African American, or African (65,791 total)

American Indian, Alaska Native, or Indigenous (946 total)

Asian or Asian American (873 total)

Native Hawaiian or Other Pacific Islander (294 total)

Hispanic/Latin(o)(a)(x) (49,657 total)

To prevent and end homelessness, lawmakers must invest in increasing access to AFFORDABLE HOUSING and expanding the nationwide network of SUPPORTIVE SERVICES.

