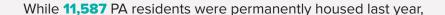
INVESTMENTS IN HOMELESSNESS ASSISTANCE ARE WORKING IN

PENNSYLVANIA

12,556

PENNSYLVANIANS EXPERIENCE HOMELESSNESS ON ANY GIVEN NIGHT IN 2023.

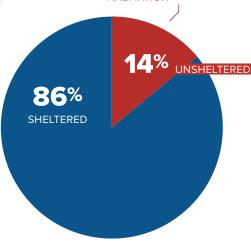
↓11.2% BETWEEN 2017–2023





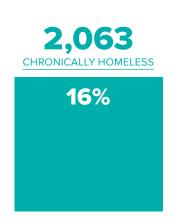
1,764

PENNSYLVANIANS LIVING IN PLACES NOT MEANT FOR HUMAN HABITATION

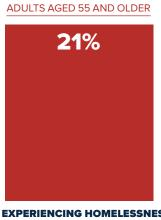








2,612



826 VETERANS

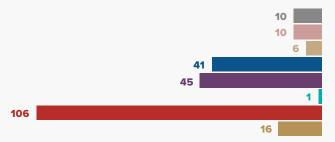
/ETERANS

7%

CATEGORIES AMONG PA RESIDENTS EXPERIENCING HOMELESSNESS.

Categories are not mutally exclusive. Statistics drawn from the 2023 HUD Point in Time Count.

Rates of Homelessness (per 10,000 PA residents)



Overall Homeless (12.556 total)

Multiple Races (676 total)

White (**5.897** total)

Black, African American, or African (5,780 total)

American Indian, Alaska Native, or Indigenous (93 total)

Asian or Asian American (65 total)

Native Hawaiian or Other Pacific Islander (45 total)

Hispanic/Latin(o)(a)(x) (1,736 total)

To prevent and end homelessness, lawmakers must invest in increasing access to AFFORDABLE HOUSING and expanding the nationwide network of SUPPORTIVE SERVICES.

