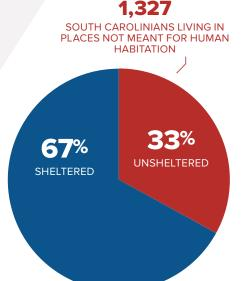
## MORE INVESTMENTS ARE NEEDED TO END HOMELESSNESS IN

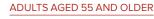
## **SOUTH CAROLINA**

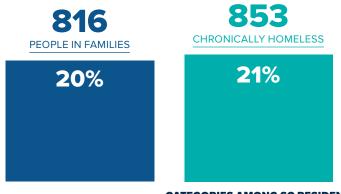
**†3.5%** BETWEEN 2017-2023

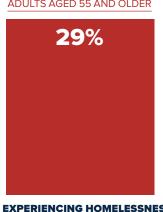
While 2,117 SC residents were permanently housed last year,

7.064 entered into homelessness.







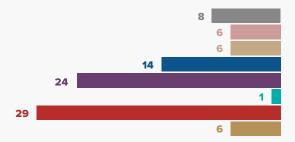


**VETERANS** 10%

CATEGORIES AMONG SC RESIDENTS EXPERIENCING HOMELESSNESS.

Categories are not mutally exclusive. Statistics drawn from the 2023 HUD Point in Time Count.

## Rates of Homelessness (per 10,000 SC residents)



Overall Homeless (4.053 total)

Multiple Races (152 total)

White (1.980 total)

Black, African American, or African (1,863 total)

American Indian, Alaska Native, or Indigenous (38 total)

Asian or Asian American (12 total)

Native Hawaiian or Other Pacific Islander (8 total)

Hispanic/Latin(o)(a)(x) (181 total)

To prevent and end homelessness, lawmakers must invest in increasing access to AFFORDABLE HOUSING and expanding the nationwide network of SUPPORTIVE SERVICES.

