MORE INVESTMENTS ARE NEEDED TO END HOMELESSNESS IN

27,377
TEXANS EXPERIENCE
HOMELESSNESS ON ANY GIVEN
NIGHT IN 2023.

↑16.3% BETWEEN 2017-2023

TEXAS

While 19,922 TX residents were permanently housed last year,

107,475 entered into homelessness.

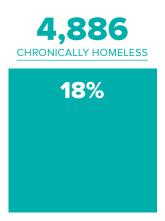
TEXANS LIVING IN PLACES NOT MEANT FOR HUMAN HABITATION

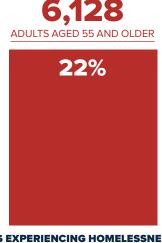
57%
SHELTERED

UNSHELTERED

6,355
PEOPLE IN FAMILIES

23%



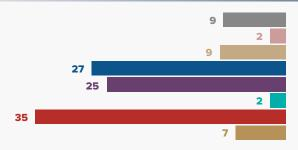


2,036
VETERANS
7%

CATEGORIES AMONG TX RESIDENTS EXPERIENCING HOMELESSNESS.

Categories are not mutally exclusive. Statistics drawn from the 2023 HUD Point in Time Count.

Rates of Homelessness (per 10,000 TX residents)



Overall Homeless (27.377 total)

Multiple Races (674 total)

White (16,277 total)

Black, African American, or African (9,668 total)

American Indian, Alaska Native, or Indigenous (416 total)

Asian or Asian American (246 total)

Native Hawaiian or Other Pacific Islander (96 total)

Hispanic/Latin(o)(a)(x) (8,528 total)

To prevent and end homelessness, lawmakers must invest in increasing access to AFFORDABLE HOUSING and expanding the nationwide network of SUPPORTIVE SERVICES.

