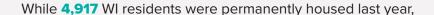
INVESTMENTS IN HOMELESSNESS ASSISTANCE ARE WORKING IN

4,861 WISCONSINITES EXPERIENCE HOMELESSNESS ON ANY GIVEN NIGHT IN 2023.

WISCONSIN

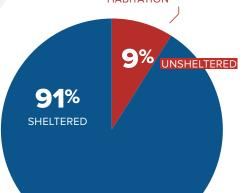
↓3.3%BETWEEN 2017–2023



WISCONSINITES LIVING IN PLACES NOT MEANT FOR HUMAN HABITATION

458

13,017 entered into homelessness.

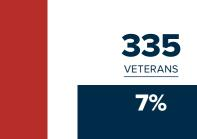


1,821PEOPLE IN FAMILIES

37%



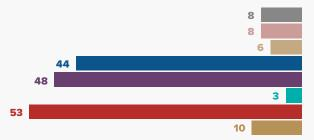
ADULTS AGED 55 AND OLDER



CATEGORIES AMONG WI RESIDENTS EXPERIENCING HOMELESSNESS.

Categories are not mutally exclusive. Statistics drawn from the 2023 HUD Point in Time Count.

Rates of Homelessness (per 10,000 WI residents)



Overall Homeless (4.861 total)

Multiple Races (256 total)

White (2,739 total)

Black, African American, or African (1,592 total)

American Indian, Alaska Native, or Indigenous (211 total)

Asian or Asian American (51 total)

Native Hawaiian or Other Pacific Islander (12 total)

Hispanic/Latin(o)(a)(x) (445 total)

To prevent and end homelessness, lawmakers must invest in increasing access to AFFORDABLE HOUSING and expanding the nationwide network of SUPPORTIVE SERVICES.

