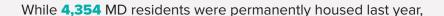
INVESTMENTS IN HOMELESSNESS ASSISTANCE ARE WORKING IN

5,865 MARYLANDERS EXPERIENCE HOMELESSNESS ON ANY GIVEN NIGHT IN 2023.

MARYLAND

↓19.1%BETWEEN 2017–2023



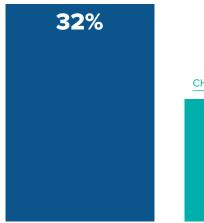
MARYLANDERS LIVING IN
PLACES NOT MEANT FOR HUMAN
HABITATION

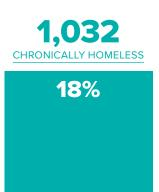
10,724 entered into homelessness.

16%
UNSHELTERED

SHELTERED

1,854
PEOPLE IN FAMILIES









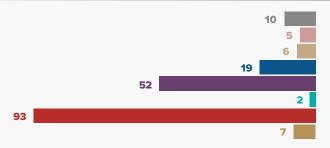


5%

CATEGORIES AMONG MD RESIDENTS EXPERIENCING HOMELESSNESS.

Categories are not mutally exclusive. Statistics drawn from the 2023 HUD Point in Time Count.

Rates of Homelessness (per 10,000 MD residents)



Overall Homeless (5,865 total)

Multiple Races (210 total)

White (1,945 total)

Black, African American, or African (3,521 total)

American Indian, Alaska Native, or Indigenous (96 total)

Asian or Asian American (64 total)

Native Hawaiian or Other Pacific Islander (29 total)

Hispanic/Latin(o)(a)(x) (438 total)

To prevent and end homelessness, lawmakers must invest in increasing access to AFFORDABLE HOUSING and expanding the nationwide network of SUPPORTIVE SERVICES.

