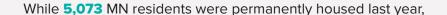
MORE INVESTMENTS ARE NEEDED TO END HOMELESSNESS IN

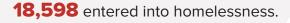
8,393 MINNESOTANS EXPERIENCE HOMELESSNESS ON ANY GIVEN NIGHT IN 2023.

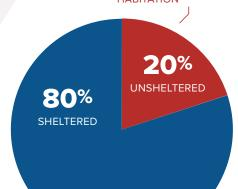
MINNESOTA

↑9.5%BETWEEN 2017–2023



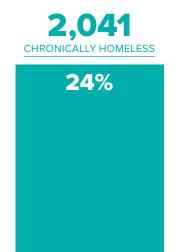
1,676MINNESOTANS LIVING IN PLACES NOT MEANT FOR HUMAN HABITATION





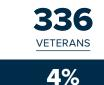






1,059

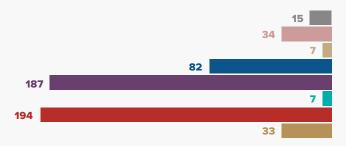




CATEGORIES AMONG MN RESIDENTS EXPERIENCING HOMELESSNESS.

Categories are not mutally exclusive. Statistics drawn from the 2023 HUD Point in Time Count.

Rates of Homelessness (per 10,000 MN residents)



Overall Homeless (8,393 total)

Multiple Races (1,043 total)

White (2.999 total)

Black, African American, or African (3,152 total)

American Indian, Alaska Native, or Indigenous (961 total)

Asian or Asian American (193 total)

Native Hawaiian or Other Pacific Islander (45 total)

Hispanic/Latin(o)(a)(x) (1,092 total)

To prevent and end homelessness, lawmakers must invest in increasing access to AFFORDABLE HOUSING and expanding the nationwide network of SUPPORTIVE SERVICES.

