MORE INVESTMENTS ARE NEEDED TO **END HOMELESSNESS IN**

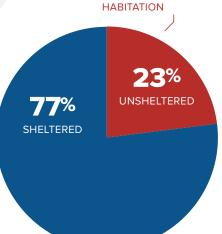
MONTANA

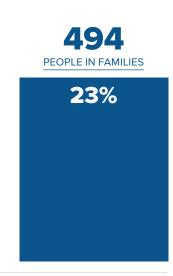
†42.4% BETWEEN 2017-2023

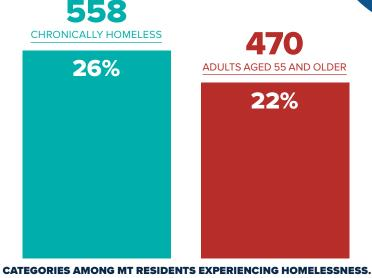
While 686 MT residents were permanently housed last year,

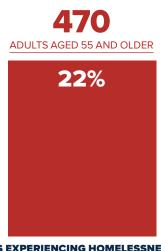
2,540 entered into homelessness.

496 MONTANANS LIVING IN PLACES NOT MEANT FOR HUMAN **HABITATION**





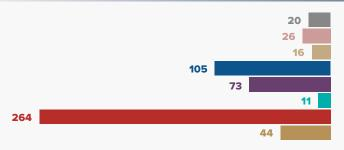






Categories are not mutally exclusive. Statistics drawn from the 2023 HUD Point in Time Count.

Rates of Homelessness (per 10,000 MT residents)



Overall Homeless (2.178 total)

Multiple Races (146 total)

White (1.480 total)

Black, African American, or African (63 total)

American Indian, Alaska Native, or Indigenous (461 total)

Asian or Asian American (10 total)

Native Hawaiian or Other Pacific Islander (18 total)

Hispanic/Latin(o)(a)(x) (203 total)

To prevent and end homelessness, lawmakers must invest in increasing access to AFFORDABLE HOUSING and expanding the nationwide network of SUPPORTIVE SERVICES.

