## MORE INVESTMENTS ARE NEEDED TO END HOMELESSNESS IN

10,264

NEW JERSEYANS EXPERIENCE HOMELESSNESS ON ANY GIVEN NIGHT IN 2023

**† 20.2%**BETWEEN 2017–2023

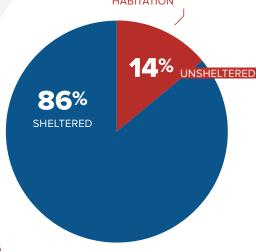
## **NEW JERSEY**

While 4,672 NJ residents were permanently housed last year,

**15,929** entered into homelessness.

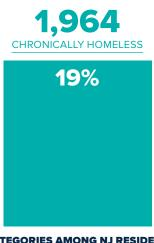
**1,408** 

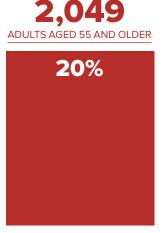
NEW JERSEYANS LIVING IN PLACES NOT MEANT FOR HUMAN HABITATION





4,009



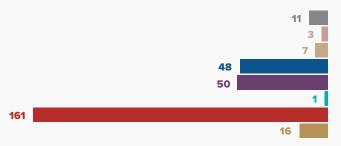


454 VETERANS 4%

CATEGORIES AMONG NJ RESIDENTS EXPERIENCING HOMELESSNESS.

Categories are not mutally exclusive. Statistics drawn from the 2023 HUD Point in Time Count.

## Rates of Homelessness (per 10,000 NJ residents)



Overall Homeless (10,264 total)

Multiple Races (262 total)

White (3.916 total)

Black, African American, or African (5,814 total)

American Indian, Alaska Native, or Indigenous (149 total)

Asian or Asian American (82 total)

Native Hawaiian or Other Pacific Islander (41 total)

Hispanic/Latin(o)(a)(x) (3,090 total)

To prevent and end homelessness, lawmakers must invest in increasing access to AFFORDABLE HOUSING and expanding the nationwide network of SUPPORTIVE SERVICES.

