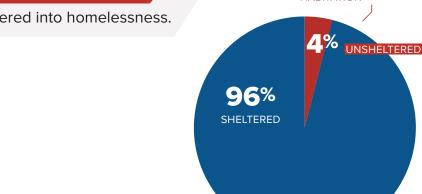
## MORE INVESTMENTS ARE NEEDED TO **END HOMELESSNESS IN**

**VERMONT †169.0%** BETWEEN 2017-2023



**VERMONTERS LIVING IN PLACES** NOT MEANT FOR HUMAN **HABITATION** 

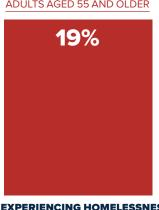
1,713 entered into homelessness.



1,166 PEOPLE IN FAMILIES

35%

**ADULTS AGED 55 AND OLDER** 



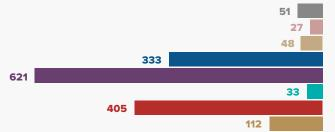
VETERANS

4%

CATEGORIES AMONG VT RESIDENTS EXPERIENCING HOMELESSNESS.

Categories are not mutally exclusive. Statistics drawn from the 2023 HUD Point in Time Count.

## Rates of Homelessness (per 10,000 VT residents)



**CHRONICALLY HOMELESS** 

8%

Overall Homeless (3.295 total)

Multiple Races (69 total)

White (2.835 total)

Black, African American, or African (266 total)

American Indian, Alaska Native, or Indigenous (83 total)

Asian or Asian American (36 total)

Native Hawaiian or Other Pacific Islander (6 total)

Hispanic/Latin(o)(a)(x) (154 total)

To prevent and end homelessness, lawmakers must invest in increasing access to AFFORDABLE HOUSING and expanding the nationwide network of SUPPORTIVE SERVICES.

